

DEVELOPING IDAHO'S NEWEST SILVER DISTRICT

ADVANCING THE HERCULES **PROJECT**

Select 2023 Phase 1 Drill Results

Calculated at 35 g/T AgEq Cutoff Grade

Advanced, 100% Owned Silver Asset

• The Hercules Project is a CRD-style silverlead-zinc system with 28,000 m of historical drilling in >300 holes, open in all directions

Multiple Drill Ready Targets for 2023

- Phase II 6,000m drill program (currently) underway) consists of step-out holes designed to test for extensions of historical mineralization, verify previous historical drilling and test a series of new targets generated by greenfields exploration
- Targeting >100M oz's silver at Hercules Adit and Frogpond Zones, to expand on shallow historical drilling
- The company has developed 3 new major discovery targets being tested in the current program

Surface Mining Rights in Idaho

- Company holds the surface mining rights to majority of property
- Idaho is ranked one of the best jurisdictions in the world for mining by the Fraser Institute

Capital Position

- Strategic investment made by Crescat Capital in 2022
- ~\$2M cash (June 2023) with a fullyfunded Phase II exploration plan

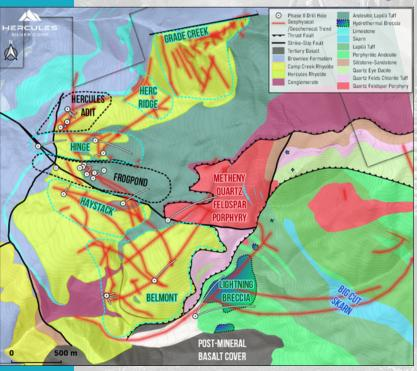
Silver Dominant Grades

The value of the mineralization comes mostly from silver, providing strong silver exposure

Hole ID	From (m)	To (m)	Interval (m)	AgEq (g/t)	Ag (g/t)	Pb (%)	Zn (%)	AgEq² x Meters (g/t x m)
HER-22-01	25.91	64.01 (EOH)	38.10	487	353	0.64	2.28	18,562
Including	28.96	33.53	4.57	1,021	791	1.25	4.06	4,669
HER-22-05	30.48	131.06	100.58	105	58	0.41	0.78	10,554
HER-22-06	24.38	59.44 (EOH)	35.05	87	38	0.49	0.80	3,055
HER-22-07	1.52	45.72	44.20	258	224	0.32	0.38	11,417
Including	6.10	25.91	19.81	426	398	0.44	0.16	8,432
HER-22-08	3.05	60.96 (EOH)	57.91	157	124	0.18	0.51	9,083
Including	39.62	60.96	21.34	293	252	0.31	0.51	6,253
Including	42.67	53.34	10.67	440	384	0.44	0.62	4,694
HER-22-09	24.38	60.96 (EOH)	36.58	382	292	0.53	1.37	13,977
Including	35.05	45.72	10.67	921	750	1.10	2.36	9,830

 1 The intercepts reported in this table represent drilled intervals and insufficient data are available at this time to state the true thickness of the mineralized intervals. 2 Silver equivalent (AgEq) grades are calculated using metal prices of: silver US\$24/oz, copper US\$4.15/lb, lead US\$1.00/lb and zinc US\$1.50/lb. Silver equivalent grade is calculated as AgEq (g/t) = Ag (g/t) + (Cu (%) 4 118.558) + (Pb (%) 4 28.568) + (Zn (%) 4 42.852). Metal recoveries have not been applied in the silver equivalent calculation

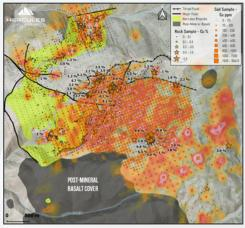
Phase II Drill Targets



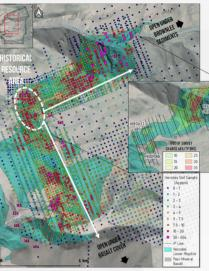
EXPLORATION

Four major targets, including Hercules Adit and Frogpond Zones, 3.5 km+ CRDstyle silver system, 4 sq.km. porphyry copper target and large untested chargeability anomaly at depth

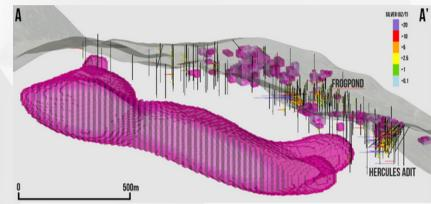
- Targeting upwards of 100M Oz. silver at Hercules Adit/Frogpond zones, where historical drilling was focused
- Testing 5 other similar targets over 3.5km of strike within CRD-style silver system within host Hercules Rhyolite
- Drilling several deep holes into a new 4 sq.km porphyry coppersilver (+/- gold) target discovered and developed by greenfields exploration
- Drilling a large-scale untested chargeability anomaly, where the host Rhyolite approaches the porphyry copper target and the CRD model predicts a significant grade increase to the silver-lead-zinc



4 sq.km. Untested Porphyry Copper Target -Feeder to CRD-style Silver



3.5 km of Silver in Hercules Rhyolite Highlights growth potential outside Hercules Adit/Frogpond



>25ms Untested Chargeability Anomaly - Massive Sulfide Potential

NEXT STEPS

UNDERWAY

Phase II large scale discovery-focused drill program

Targeting large silver resource and 4 sq.km. porphyry copper target

46,351,916

5,820,000

\$36.4M*

Expand historical mineralization in all directions

Test major chargeability anomaly at depth, where model predicts increased grade

SHARE STRUCTURE

Issued & Outstanding 186,650,989 **Warrants Fully Diluted Shares Out** 241,572,905 **Insider Ownership** ~17,898,333 **Options Market Cap Cash Balance** \$2.0M CAD

*based on June 8, 2023, closing price of \$0.195

MANAGEMENT

Chris Paul Chris Longton Keith Li Darren Collins Peter Simeon Nick Tintor Don Cameron Dr. Tom Henricksen **Kelly Malcolm**

CEO & Director VP Exploration CFO & Corporate Secretary

Director Director Director **OP & Technical Advisor Technical Advisor** Independent Director



335 - 1632 Dickson Avenue Kelowna, BC V1Y 7T2 +1 (604) 670-5527 info@herculessilver.com herculessilver.com TSX-V: BIG | OTCQB: BADEF | FRA: 8Q7







Disclaimer: This factsheet may contain forward-looking statements that involve risks and uncertainties. No assurance can be given that any of the events anticipated by such forward-looking statements will occur, and no reliance should be placed upon them.